Revision0.71



MULTI MODE LASER DIODES Broad Area Laser



General	Product	Information
---------	---------	-------------

Product	Application
808 nm Broad Area Laser	Sensing
for High Energy Pulse Mode Operation	
sealed TO Housing	
sealed TO Housing	



Absolute Maximum Ratings

Parameter	Symbol	Unit	min	typ	max
Storage Temperature	Ts	°C	-40		85
Operational Temperature at Case	T_C	°C	-20		80
Peak Current	I _{F Peak}	Α			21
Reverse Voltage	V_R	V			2
Peak Output Power	P _{opt Peak}	W			21
Forward Voltage at Peak	V_{F}	V			4

Measurement Conditions / Comments
Every condition of the Absolute Maximum Ratings has to be kept during operation
see Pulse Mode Conditions
see Pulse Mode Conditions
see Pulse Mode Conditions

Recommended Operational Conditions

Parameter	Symbol	Unit	min	typ	max
Operational Temperature at Case	T _C	°C	0		75
Forward Current	I _{F Peak}	Α			20
Output Power	P _{opt Peak}	W		18	

Measurement Conditions / Comments
see Pulse Mode Conditions
see Pulse Mode Conditions

Characteristics at 25° C at Begin Of Life

Parameter	Symbol	Unit	min	typ	max
Center Wavelength	λ_{C}	nm	793	808	823
Spectral Width (FWHM)	$\Delta\lambda$	nm		3	
Temperature Coefficient of Wavelength	$d\lambda/dT$	nm / K		0.3	
Peak Output Power @ I _F = 20 A	P _{opt Peak}	W		18	
Threshold Current	I _{th}	Α		1.5	
Differential Series Resistance	R_{S}	Ω		0,07	

Measurement Conditions / Comments
see Pulse Mode Conditions
see Pulse Mode Conditions





Revision0.71

MULTI MODE LASER DIODES Broad Area Laser



Characteristics at 25° C at Begin Of Life cont'd					
Parameter	Symbol	Unit	min	typ	max
Dual Emitter Cavity Length	L	μm		2000	
Single Stripe Width	W_S	μm		130	
Spacing between Emitters	$W_{Spacing}$	μm		370	
Stripe Pitch	W_{Pitch}	μm		500	
Divergence parallel (FWHM)	$\Theta_{ }$	0		10	
Divergence perpendicular (FWHM)	Θ_{\perp}	٥		30	
Polarization				TM	
Spectral Mode (longitudinal)				Multi Mode	

Measurement Conditions / Comments
E field perpendicular to Pin 2 - Pin 3 - plane
L field perpendicular to Fift 2 - Fift 3 - plane

Pulse Mode Conditions					
Parameter	Symbol	Unit	min	typ	max
Pulse Length	t _p	μs		6	
Pulse Repetition Rate	RR	kHz		15	
Pulse Duration	t _{pp}	s		1.5	

Measurement Conditions / Comments



Revision0.71

MULTI MODE LASER DIODES Broad Area Laser



Package Dimensions

Parameter	Symbol	Unit	min	typ	max
Height of Emission Plane	d_{EP}	mm		3.65	
Excentricity of Emission Center	R	mm			0.15
Pin Length		mm		14.0	

Measurement Conditions / Comments
reference plane A: top side of TO header
reference B: center of outer diameter of heade

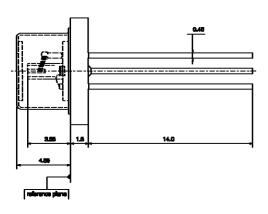
Pin Assignment

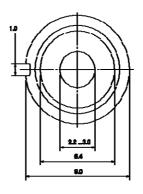
1	Laser Diode Anode, Case
2	not connected
3	Laser Diode Cathode





Package Drawings









Revision0.71



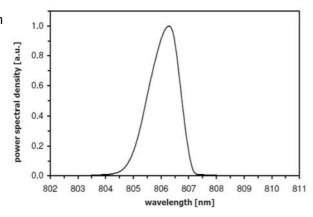
07.05.2024

MULTI MODE LASER DIODES Broad Area Laser



Typical Measurement Results

Spectrum

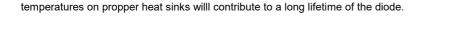


Performance figures, data and any illustrative material provided in this specification are typical and must be specifically confirmed in writing by eagleyard Photonics before they become applicable to any particular order or contract. In accordance with the eagleyard Photonics policy of continuous improvement specifications may change without notice.

Unpacking, Installation and Laser Safety

Unpacking the laser diodes should only be done at electrostatic safe workstations (EPA). Though protection against electro static discharge (ESD) is implemented in the laser package, charges may occur at surfaces. Please store this product in its original package at a dry, clean place until final use. During device installation, ESD protection has to be maintained.





The BAL diode type is known to be sensitive against thermal stress. Operating at moderate

The laser emission from this diode is close to the invisible infrared region of the electromagnetic spectrum. Avoid direct and/or indirect exposure to the free running beam. Collimating the free running beam with optics as common in optical instruments will increase threat to the human eye.

Each laser diode will come with an individual test protocol verifying the parameters given in t













