

Revision 0.91

# **TAPERED AMPLIFIERS Semiconductor Optical Amplifier**



General i Toduct Illionnation	General	Product	Information
-------------------------------	---------	---------	-------------

Product	Application
780 nm Tapered Amplifier	Spectroscopy
C-Mount Package	Metrology



### Absolute Maximum Ratings

Parameter	Symbol	Unit	min	typ	max
Storage Temperature (non condensing)	$T_S$	°C	-40		85
Operational Temperature at Case (non cond.)	$T_{C}$	°C	0		50
Forward Current	I <sub>F</sub>	А			3.3
Reverse Voltage	$V_R$	V			0
Output Power	P <sub>opt</sub>	W			1.2

#### **Measurement Conditions / Comments**

Stress in excess of one of the Absolute Maximum Ratings may damage the laser. Please note that a damaging optical power level may occur although the maximum current is not reached. These are stress ratings only, and functional operation at these or any other conditions beyond those indicated under Recommended Operational Conditions is not implied.

#### Recommended Operational Conditions

Parameter	Symbol	Unit	min	typ	max
Operational Temperature at Case	T <sub>C</sub>	°C	5		40
Forward Current	I <sub>F</sub>	Α			3.0
Input Power	$P_{input}$	mW	10		50
Output Power	$P_{\text{opt}}$	W			1.0

Measurement Conditions / Comments
non condensing
with proper injection from a seed laser

### Characteristics at T<sub>LD</sub> = 25 °C at BOL

Parameter	Symbol	Unit	min	typ	max
Design Wavelength	$\lambda_{C}$	nm		780	
Gain Width (FWHM)	Δλ	nm		20	
Temperature Coefficient of Wavelength	dλ / dT	nm / K		0.3	
Operational Current @ P <sub>opt</sub> = 1.0 W	I <sub>op Gain</sub>	А			3.0
Output Power	P <sub>opt</sub>	W	1.0		
Amplification	G	dB		20	
Cavity Length	L <sub>C</sub>	μm		2750	

Measurement Conditions / Comments		
with proper injection from a seed laser		
at recommended maximum forward current		



Revision 0.91

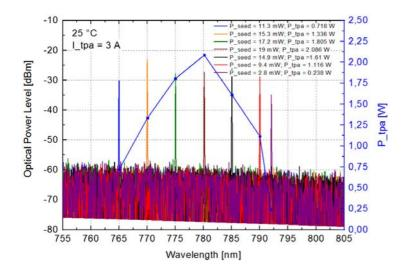
## **TAPERED AMPLIFIERS Semiconductor Optical Amplifier**



Characteristics at T <sub>LD</sub> = 25°C	at BOL				conta
Parameter	Symbol	Unit	min	typ	max
Reflectivity at Front Facet	R <sub>ff</sub>			3·10-4	1.10-3
Reflectivity at Rear Facet	$R_{rf}$			3·10-4	1.10-3
Input Aperture (at rear side)	d <sub>in</sub>	μm		3	
Output Aperture (at front side)	$d_out$	μm		190	
Astigmatism	А	μm		600	
Input Divergence parallel (1/e²)	$\Theta_{in  }$	0		23	
Input Divergence perpendicular (1/e²)	$\Theta_{\text{in}\perp}$	0		41	
Output Divergence parallel (1/e²)	$\Theta_{\text{out}  }$	0		20	
Output Divergence perpendicular (1/e²)	$\Theta_{\text{out}\perp}$	0		41	
Beam quality factor	$M^2$				
Polarization				TM	

Measurement Conditions / Comments
estimated at recommended maximum forward current
E field perpendicular to junction plane

### Typical Measurement Results



Performance figures, data and any illustrative material provided in this specification are typical and must be specifically confirmed in writing by eagleyard Photonics before they become applicable to any particular order or contract. In accordance with the eagleyard Photonics policy of continuous improvement specifications may change without notice



Revision 0.91

## **TAPERED AMPLIFIERS Semiconductor Optical Amplifier**



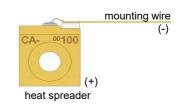
### Package Dimensions

Parameter	Symbol	Unit	min	typ	max
Height of Emission Plane	h	mm	7.05	7.10	7.20
C-Mount Thickness	t	mm		2.80	

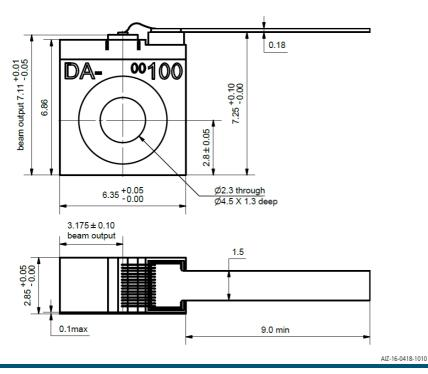
Measurement Conditions / Comments	

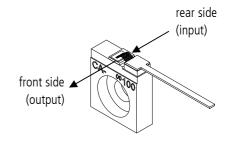
### Package Pinout

Mounting Wire	Cathode (-)
Housing	Anode (+)



## Package Drawings





© All rights reserved by eagleyard Photonics GmbH. This data sheet will be electronically administered and is subject to change without notice. Uncontrolled copy when printed.

TOPTICA EAGLEYARD

Revision 0.91

## **TAPERED AMPLIFIERS Semiconductor Optical Amplifier**



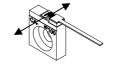
#### Unpacking, Installation and Laser Safety

Unpacking the laser diodes should only be done at electrostatic safe workstations (EPA). Though protection against electro static discharge (ESD) is implemented in the laser package, charges may occur at surfaces. Please store this product in its original package at a dry, clean place until final use. During device installation, ESD protection has to be maintained.

The TPA diode type is known to be sensitive against thermal stress. It should not be operated without appropriate injection from a seed laser. Operating at moderate temperatures on proper heat sinks willl contribute to a long lifetime of the diode. The chip should be protected against moisture. A water vapor content below 5000 ppm is recommended for applications with high reliability requirements.

The laser emission from this diode is close to the invisible infrared region of the electromagnetic spectrum. Avoid direct and/or indirect exposure to the free running beam. Collimating the free running beam with optics as common in optical instruments will increase threat to the human eye.

Each laser diode will come with an individual test protocol verifying the parameters given in this document.





INVISIBLE LASER RADIATION AVOID EYE OR SKIN EXPOSURE TO DIRECT OR SCATTERED RADIATION CLASS 4 LASER PRODUCT WAVELENGTH 780 nm MAX. OUTPUT POWER 1.2 W

IEC-60825-0



