Revision 0.70



18.01.2017

\_

## MULTI MODE LASER DIODES Broad Area Laser

### General Product Information

Product	Application
670 nm Broad Area Laser	Sensing
for Pulse Mode Operation	
sealed TO Housing	

### Absolute Maximum Ratings

Parameter	Symbol	Unit	min	typ	max
Storage Temperature	Ts	°C	-40		85
Operational Temperature at Case	T <sub>C</sub>	°C	-20		70
Peak Current	I <sub>F Peak</sub>	А			16
Reverse Voltage	V <sub>R</sub>	V			2
Peak Output Power	P <sub>opt Peak</sub>	W			11
Forward Voltage at Peak	V <sub>F</sub>	V			3

#### **Recommended Operational Conditions**

Parameter	Symbol	Unit	min	typ	max
Operational Temperature at Case	T <sub>C</sub>	°C	15		40
Forward Current	I <sub>F Peak</sub>	А			14.5
Output Power	P <sub>opt Peak</sub>	W		10	

#### Characteristics at 25° C at Begin Of Life

Symbol	Unit	min	typ	max
$\lambda_{C}$	nm	650	670	690
Δλ	nm		5	
dλ / dT	nm / K		0.3	
P <sub>opt Peak</sub>	W		10	
I <sub>th</sub>	А		0.7	
Rs	Ω		0.1	
L	μm		1500	
Ws	μm		100	
	λ <sub>C</sub> Δλ dλ / dT P <sub>opt Peak</sub> I <sub>th</sub> R <sub>S</sub> L	$\begin{array}{c c} \lambda_{c} & nm \\ \hline \Delta \lambda & nm \\ \hline d\lambda / dT & nm / K \\ \hline P_{opt Peak} & W \\ \hline I_{th} & A \\ \hline R_{S} & \Omega \\ \hline L & \mu m \\ \hline \end{array}$	$\begin{array}{c c} \lambda_{c} & nm & 650 \\ \hline \Delta\lambda & nm \\ \hline d\lambda / dT & nm / K \\ \hline P_{opt Peak} & W \\ \hline I_{th} & A \\ \hline R_{S} & \Omega \\ \hline L & \mu m \\ \hline \end{array}$	$\lambda_c$ nm         650         670 $\Delta\lambda$ nm         5 $d\lambda/dT$ nm/K         0.3 $P_{opt Peak}$ W         10 $l_{th}$ A         0.7 $R_s$ $\Omega$ 0.1           L         µm         1500



Measurement Conditions / Comments
Every condition of the Absolute Maximum Ratings has to be kept during operation
see Pulse Mode Conditions
see Pulse Mode Conditions
see Pulse Mode Conditions

#### Measurement Conditions / Comments

see Pulse Mode Conditions
see Pulse Mode Conditions

see Puls	se Mode	Conditio	ins	
see Puls	e Mode	Conditic	ins	

© All rights reserved by eagleyard Photonics GmbH. This data sheet will be electronically administered and is subject to change without notice. Uncontrolled copy when printed.

eagleyard Photonics GmbH

Rudower Chaussee 29 12489 Berlin GERMANY fon +49. 30. 6392 4520 fax +49. 30. 6392 4529

info@toptica-eagleyard.com www.toptica-eagleyard.com

Revision 0.70

## MULTI MODE LASER DIODES Broad Area Laser

Characteristics at 25° C at Begin Of Life					cont'd
Parameter	Symbol	Unit	min	typ	max
Divergence parallel (FWHM)	$\Theta_{  }$	0	5	10	13
Divergence perpendicular (FWHM)	$\Theta_{\perp}$	0	25	30	35
Polarization				TE	
Spectral Mode (longitudinal)				Multi Mod	le

### Pulse Mode Conditions

Parameter	Symbol	Unit	min	typ	max
Pulse Length	t <sub>p</sub>	μs		1	
Pulse Repetition Rate	RR	kHz		3.3	
Number of Pulses	N <sub>P</sub>			3.5 x 10 <sup>9</sup>	

Measurement Conditions / Comments

Measurement Conditions / Comments

E field parallel to Pin 2 - Pin 3 - plane

© All rights reserved by eagleyard Photonics GmbH. This data sheet will be electronically administered and is subject to change without notice. Uncontrolled copy when printed.

eagleyard Photonics GmbH

Rudower Chaussee 29 12489 Berlin GERMANY fon +49. 30. 6392 4520 fax +49. 30. 6392 4529

2/4



18.01.2017

Revision 0.70

# MULTI MODE LASER DIODES Broad Area Laser

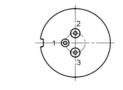
Package Dimensions					
Parameter	Symbol	Unit	min	typ	max
Height of Emission Plane	d <sub>EP</sub>	mm		3.65	
Excentricity of Emission Center	R	mm			0.12
Pin Length	I	mm		14.0	

### Measurement Conditions / Comments reference plane A: top side of TO header reference B: center of outer diameter of header

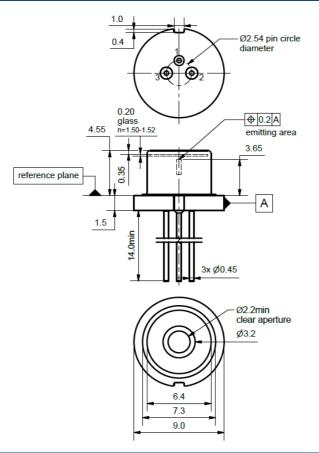
### Package Pinout

1	Laser Diode Anode, Case
2	not connected
3	Laser Diode Cathode





### Package Drawings





#### AIZ-16-0421-1517

© All rights reserved by eagleyard Photonics GmbH. This data sheet will be electronically administered and is subject to change without notice. Uncontrolled copy when printed.

eagleyard Photonics GmbH

Rudower Chaussee 29 12489 Berlin GERMANY fon +49. 30. 6392 4520 fax +49. 30. 6392 4529

info@toptica-eagleyard.com www.toptica-eagleyard.com

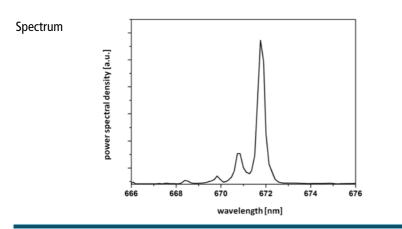


18.01.2017

Revision 0.70

## MULTI MODE LASER DIODES Broad Area Laser

#### **Typical Measurement Results**



Performance figures, data and any illustrative material provided in this specification are typical and must be specifically confirmed in writing by eagleyard Photonics before they become applicable to any particular order or contract. In accordance with the eagleyard Photonics policy of continuous improvement specifications may change without notice.

### Unpacking, Installation and Laser Safety

Unpacking the laser diodes should only be done at electrostatic safe workstations (EPA). Though protection against electro static discharge (ESD) is implemented in the laser package, charges may occur at surfaces. Please store this product in its original package at a dry, clean place until final use. During device installation, ESD protection has to be maintained.

The BAL diode type is known to be sensitive against thermal stress. Operating at moderate temperatures on propper heat sinks will contribute to a long lifetime of the diode.

Avoid direct and/or indirect exposure to the free running beam. Collimating the free running beam with optics as common in optical instruments will increase threat to the human eye.

Each laser diode will come with an individual test protocol verifying the parameters given in this document.



aAs SEMICONDUCTOR LASER DIODE 11 W MAX OUTPUT AT 670 nr CLASS IV LASER PRODUCT

© All rights reserved by eagleyard Photonics GmbH. This data sheet will be electronically administered and is subject to change without notice. Uncontrolled copy when printed.

eagleyard Photonics GmbH

Rudower Chaussee 29 12489 Berlin GERMANY fon +49. 30. 6392 4520 fax +49. 30. 6392 4529

info@toptica-eagleyard.com www.toptica-eagleyard.com



18.01.2017

